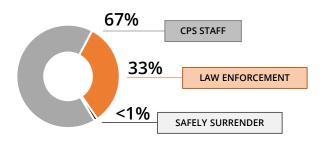


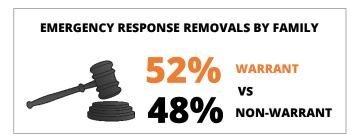
CHILDREN IN INVESTIGATED REFERRALS

The state of the stat

132 101
NEW CASES OPEN ENTRIES TO CARE

## **CHILDREN REMOVED BY REMOVAL AGENCY**



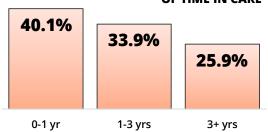


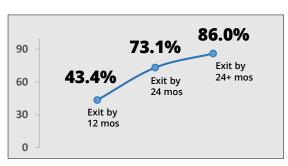
1,702

CHILDREN IN CARE

1<sup>ST</sup> OF EACH MONTH

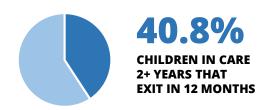
## AVERAGE LENGTH OF TIME IN CARE



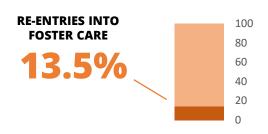


## **EXITS FROM CARE TO PERMANENCY**

TOTAL % OF CHILDREN REUNIFIED, ADOPTED, & EXITED TO GUARDIANSHIP



EXITS FROM FOSTER CARE 93



EXTENDED FOSTER CARE OPEN CASES

353

FEBRUARY 2020

CALENDAR YEAR 2019 MONTHLY AVERAGE



SACRAMENTO

| Data Point                          | Data Sources  | Methodology  |
|-------------------------------------|---|--|
| Hotline Calls                       | Cisco Unified Contact<br>Center Enterprise (UCCE)<br>Call Dashboard | Number of Hotline Calls received   |
| Referrals Received by Response Type | Bl <sup>1</sup> report  | Number of referrals received (Eval Out category includes Eval Out and NA/Secondary)  |
| Children in Investigated Referrals  | BI report   | Number of children in investigated referrals (IR and 10 Day only)  |
| New Cases Open                      | BI report   | Cases that started in the calendar year. Cases open 1+ days anytime during the calendar year; includes voluntary and non-voluntary cases           |
| Entries to Care                     | BI report   | Entries of all days in care including all entries (not just first entries) and placements in cases and referrals                                   |
| Children Removed by Removal Agency  | BI report   | Percentage of children removed by agency<br>(CPS or Law Enforcement) or Safe<br>Surrender  |
| Warrant vs. Non-warrant             | AMS <sup>2</sup>  | Reported from AMS for Emergency Response Investigating Social Workers. Percentages are from Emergency Response program only and counted per family |
| Children in Care                    | BI report   | Counts children in foster care at the 1 <sup>st</sup> of each month  |



SACRAMENTO

| Data Point   | Data Sources  | Methodology  |
|--|---|--|
| Average Length of Time in Care                         | SafeMeasures <sup>3</sup>   | Children in care for specified time lengths:   |
| Exits from Foster Care to Permanency*                  | UC Berkeley CCWIP <sup>4</sup> –<br>Entry Cohorts Over Time<br>report | Average of entry cohorts of which 3 years have elapsed to show exit status at 12, 24 and 24+ months. Selected time periods:  • Jan 2015–Dec 2015  • Apr 2015–Mar 2016  • Jul 2015–Jun 2016  • Oct 2015–Sep 2016  Counts 8 and more days in care only; includes exits by reunification, adoption and guardianship |
| Children in Care 2+ Years That Exit in 12 Months (P3)* | UC Berkeley CCWIP – P3 report   | Selected time period:  • Apr 2019–Jul 2019 Oct 2019–Jan 2020   |
| Exits from Foster Care                                 | BI report   | All exits by reunification, adoption or guardianship   |
| Re-entries into Foster Care*                           | UC Berkeley CCWIP – P4<br>report                                      | Selected time period:  • Jan 2015-Dec 2015— Oct 2015-Sep 2016 (this is the original entry timeframe); counting 8 and more days in care upon first entry and counting all days in care upon re-entry  |
| Extended Foster Care (EFC) Open Cases                  | BI report   | Number of open cases assigned to the EFC units at any time during each month; this aligns with current EFC case tracking methodology   |

All data reflects ages 0-17, other than EFC open cases which are typically ages 18-21

<sup>\*</sup>Most data reflects a monthly average; however, some data matches the UCB CCWIP methodology for reporting outcomes and is therefore based on averages of different time periods, as noted on this Guide

<sup>&</sup>lt;sup>1</sup> Business Intelligence – Child Welfare Digital Services (<a href="https://cwscadweb.int.osi.ca.gov/BOE/BI">https://cwscadweb.int.osi.ca.gov/BOE/BI</a>)

<sup>&</sup>lt;sup>2</sup> Asset Management System (AMS) – Child Protective Services – Emergency Response Program

<sup>&</sup>lt;sup>3</sup> SafeMeasures – National Council on Crime and Delinquency (https://app.safemeasures.org/ca)

<sup>&</sup>lt;sup>4</sup> University of California, Berkeley – California Child Welfare Indicators Project (https://ccwip.berkeley.edu/)