Accountability	Systemic	Consolidation of	Completed	
	Reorganization	Investigations		
		Establish Centralized		CPSU now does FR non-relative placement and plans to make all placements as of 1/1/12 (except for ER
		Placement Services Unit		emergency relative placements and adoptive placements.)
		Reformat and consolidate		2 policy/procedure documents were posted in August: Facility Complaints and Child Visitation. 1 procedure was
		existing policies and		revised: how to obtain a DEC exam.
		procedures		
		Increase worker retention	Completed	
		Adopt vertical case	Completed	
		management		
		Adopt a regional	Completed	
		organization structure		
	Regular Use of	Embed data analysis in		The Data Plan draft was completed in March. April was spent coordinating the plan with Casey Foundation's
	Data	management decisions		work and in creating an implementation plan. Implementation pending a meeting with Casey.
	Performance	Implement a performance	Completed	
	Evaluation	evaluation system.		

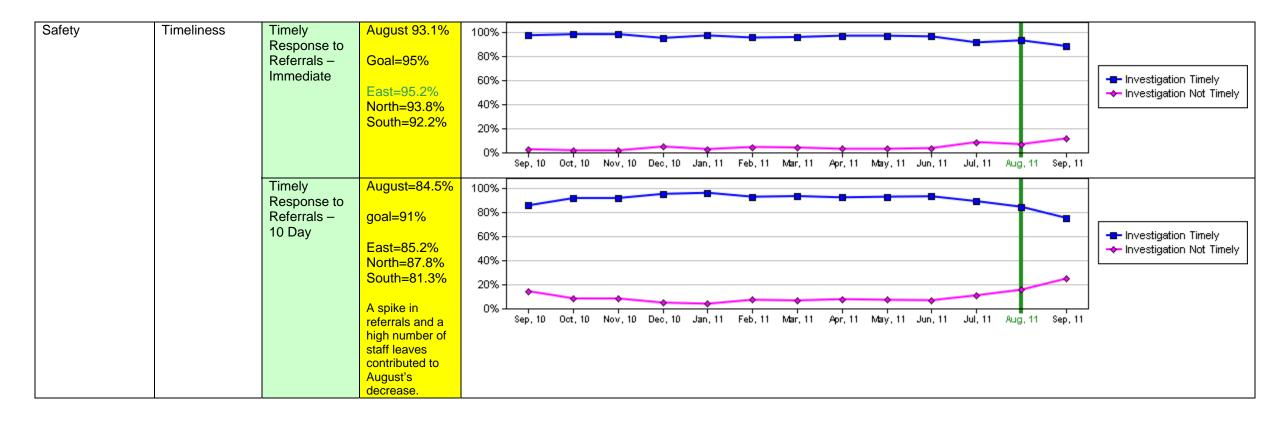
	Timeliness		Safety Assessments	89.5 % complete 79.7% timely	By policy, all safety assessments must be completed within two working days of the first contact. Please note that the completion date for safety compliance is the date the assessment is entered, not the assessment date indicated on the form.				
Safety	Of those compl 3 months after regions in both highest of the la completion beh Angeles at 91.6 Notice the dow August 79.7% A spike in refer this trend. Note show as compl have a required completion per regions. Comp timely safety pl Diego at 51.8%	of the required Sa leted, 79.8% wer increasing for th completion and arge counties in hind Riverside at 6% wnward trend for were completed, rrals and a high r e: a contact has leted. In August d safety assessm contage was not bared to other lar lan completion w 6 Safety ssessments	afety Assessments w re timely. Timeliness ree. South lags beh timeliness. Sacrame percentage of safety t 93.2%, San Diego or safety assessme down from 98.8% in humber of staff leave to be entered for the there were 104 child hent completed Nor ably higher than the ge counties, Sacram ith Riverside next at % Safety Assessment Completed Timely 84.2% 89.0% 68.2%	s been stable for ind the other two into has the 4 th assessment at 92.6% and Los nt completion In January 2011. s contributed to safety plan to iren who did not th's August other two ento ranks first in		 Completed on Time Completed Late Completed No Assessment 			

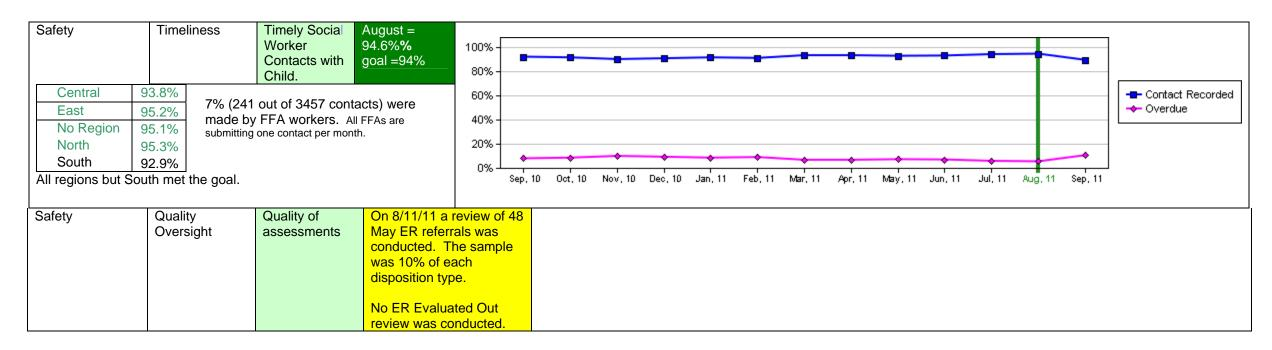
System Improvement Plan Priorities for Fiscal Year 2009-10 through 2011-12, May 2010 Update

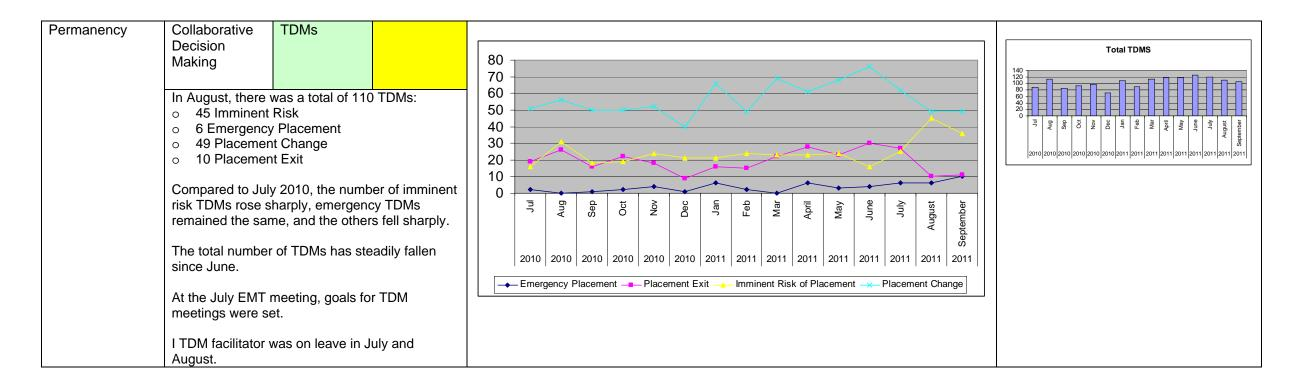
Update for August 2011

SafeMeasures Data Extract 9/30/11

Reviewed at 11/7/11 DM Meeting

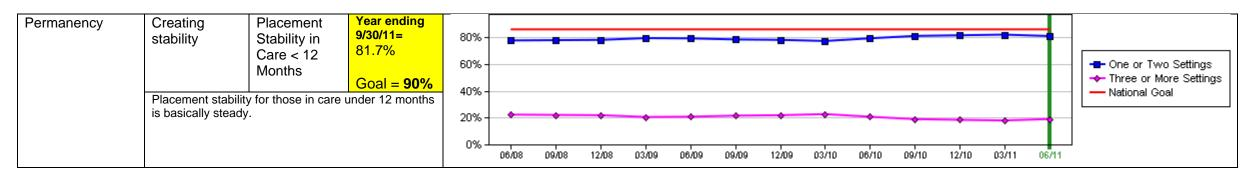


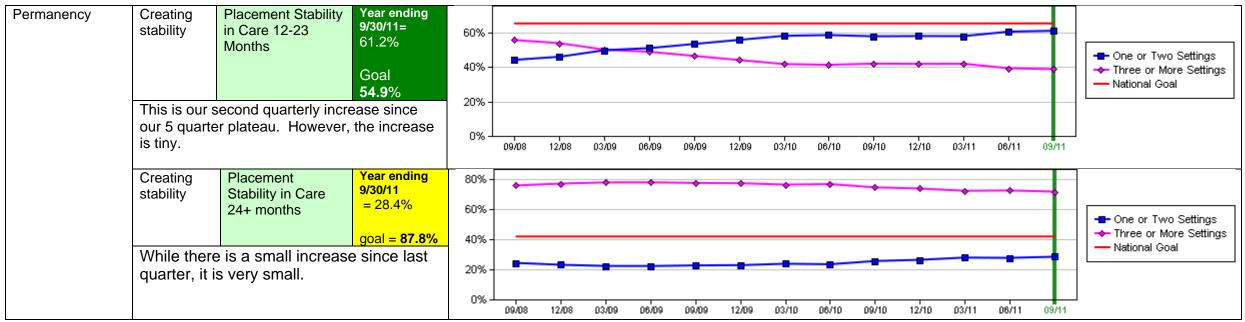




System Improvement Plan Priorities for Fiscal Year 2009-10 through 2011-12, May 2010 Update Update for August 2011 SafeMeasures Data Extract 9/30/11

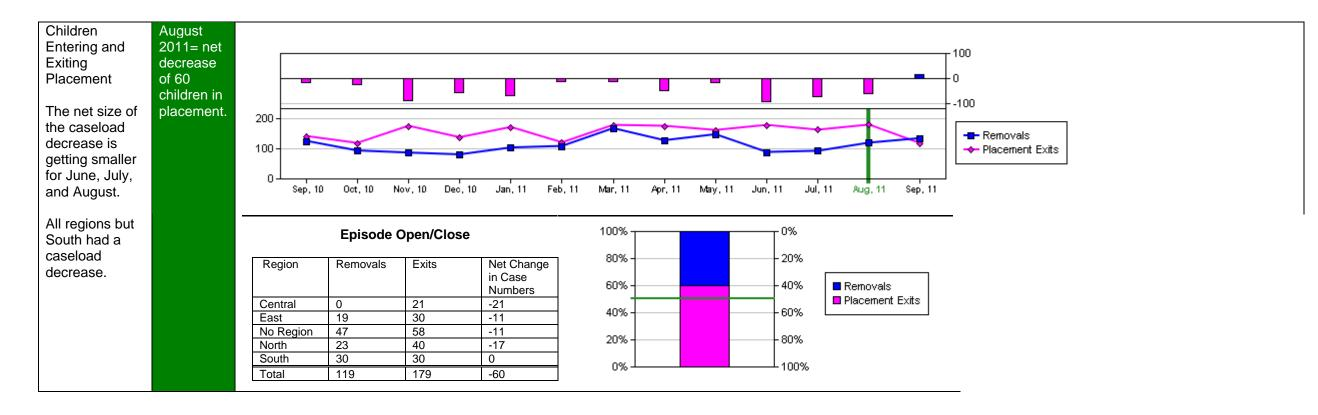
Reviewed at 11/7/11 DM Meeting





The number of first episodes continues to climb





System Improvement Plan Priorities for Fiscal Year 2009-10 through 2011-12, May 2010 Update Update for August 2011 SafeMeasures Data Extract 9/30/11

Reviewed at 11/7/11 DM Meeting

